ROLLER FOLLOWERS



Type and Part Code

Туре	Applicable shaft diameter	Feature	Part Code
RNAST (Separable type)	ф7~ф60	NAST type without inner ring.	RNAST 15 R Type Bore diameter R: Crowned outer ring None: Cylindrical outer ring
NAST (Separable type)	ф 6 ~ ф 50	Thick walled outer ring. Separable bearing with combined needle roller with precision cage.	NAST 15 R Type Bore diameter R: Crowned outer ring None: Cylindrical outer ring
NAST-ZZ (Separable type)	ф 6~ ф 50	Separable bearing in which labyrinth seal is formed with combined side plate at both sides of inner ring of NAST type. (NAST-ZZUU type comes with seals)	NAST ↑ Type Bore diameter ZZ: With shields Type Bore diameter ZZ: With shields UU: Sealed type None: Shield type
NART-R (Non-separable type)	ф 5 ~ ф 50	Non-separable bearing with fixed side plate at inner ring. Mitigate eccentric load with spherical shape at outer diameter of outer ring (code R). (NART-UUR type comes with seals)	NART Type Bore diameter UU: Sealed type None: Shield type V: Full complement None: With cage
NURT-R (Non-separable type)	ф 15 ~ ф 50	Roller follower which allows high radial loading and moderate axial loading with integrated cylindrical rollers in double rows. Non-separable bearing with fixed shield plate. Crowned outer ring. (NURT-X type comes with cylindrical outer ring)	NURT Type Bore diameter R: Crowned outer ring X: Cylindrical outer ring


Structure and Features

Roller follower is a bearing with integrated "roller" featuring high rigidity. Its primary application is in a guide roller to have its contacting member travel in linier motion in direction of tangent using rotation of outer

Outer ring of the roller follower is designed with thick ring in order to provide high rigidity to endure heavy load or impact load at portion to contact with the associated objects.

Type of roller follower mainly consists of separate type, which have separated inner ring and outer ring, and non-separate type, whose inner ring has fixed side plate.

Also, various types with shapes and structures are available in accordance with application. There are two types of outer rings: a crowned outer ring and a cylindrical outer ring. The crowned outer ring is suited for absorbing eccentric load since it absorbs angular misalignment due to a mount error. Cylindrical outer ring is more effective for heavy duty load since it contacts with larger area of the associated objects and mitigates the contact surface pressure. They have two internal mechanisms – one with cage and one with full complement. A roller follower with cage is suitable for high speed application due to the guiding feature of cage enabling the rotation of "rollers" to be stable. Compared with cage type, full complement type is more effective for applications with low-speed operation of heavy load due to its larger load rating. Full complement type also includes double-row cylindrical roller type which allows moderate axial loading.



Accuracy standard

Roller followers are manufactured in accordance with the following accuracies.

Table-1 Accuracy

Unit: µm

	Category	Crowned outer	Cylindrical outer
Name		ring	ring
Dimension tolerance of outer ring ou (D)	0 -50	Refer to Table-3	
Dimension tolerance of outer ring w	0 -120		
Tolerance of inner ring width (B) Separable		0 -120	
Folerance of bearing width (B) Non- separable		h12	
Fw	Separable	Refer to Table-11 on page 27	

Table-2 Accuracy of inner ring

Unit: um

Nominal inner ring bore diameter d (mm)		Deviation of mean bore diameter in a single plane Δ_{dmp}		Tolerance of radial runout of inner ring
Over	Incl.	high	low	max.
2.5	10	0	-8	10
10	18	0	-8	10
18	30	0	-10	13
30	50	0	-12	15

Table-3 Accuracy of outer ring

Unit: um

Table-5 Accuracy of outer ring				
Nominal outer ring bore diameter D (mm)		Deviation of mean outer diameter in a single plane Δ Dmp		Tolerance of radial runout of outer ring (max.)
Over	Incl.	high	low	max.
6	18	0	-8	15
18	30	0	-9	15
30	50	0	-11	20
50	80	0	-13	25
80	120	0	-15	35

Radial internal clearance

Table below indicates radial internal clearance of roller follower.

Table-4 Radial internal clearance

Unit: µm

	Radial internal clearance			
Separable	Non-separable	Double row cylindrical roller	min.	max.
NAST6	NART5R ∼ 6R	_	5	20
NAST8 ∼ 12	NART8R ∼ 12R	_	5	25
NAST15 ∼ 25	NART15R ∼ 25R	_	10	30
NAST30 ∼ 40	NART30R ∼ 40R	_	10	40
NAST45 ∼ 50	NART45R ∼ 50R	_	15	50
_	_	NURT15R ∼ 30-1R	0	25
_	_	NURT35R ∼ 40-1R	5	30
_	_	NURT45R ∼ 50-1R	5	35

Fits

Table below indicates recommended fits between roller follower and its mounting shaft.

Table-5 Shaft fits

Туре		Tolerance grade
Separable	Without inner ring	k5,k6
	With inner ring	
Non-separable	g6,h6	
Double row cylind		

Track load capacity

Track load capacity means a permissive load under which the outer ring of cam follower and the mating surface are allowable to be used over a long period without causing any deformation nor compression mark. Track load capacity depicted in dimension table indicates a value for which hardness of contacting steel member is assumed to be HRC40. In the case that the hardness of contacting member is not HRC40, track load capacity in the dimension table shall be multiplied by value of track capacity factor obtained by Figure-1.

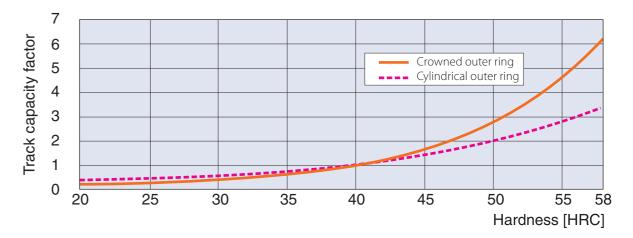


Figure-1 Track capacity factor

Lubrication

All the JNS roller followers are lubricated with pre-packed high quality lithium soap-based grease grade 2 (RoHS compliant) and are ready to use. For applications requiring high prevention measure against invasion of foreign matter or leakage of lubricant, products with seal (part code--UU) which integrate special synthetic lubber with high abrasion resistance are also available.

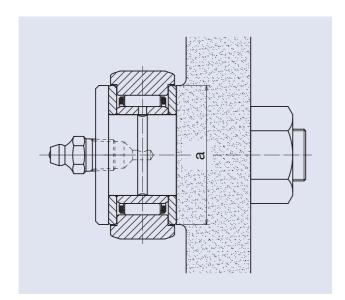
Grease shall be packed up to volume approximately one-third to one-half of internal space of bearing. Lubrication interval varies depending on operation condition. Referential interval may be every six to twenty four months for roller followers with cages and every one to six months for full complement type with grease in the same type.

Some excessive grease may leak at the beginning of usage or immediately after re-greasing even for the products with seal. Aging operation period is recommended prior to application in which no contamination by grease is allowed in and around device. Wipe and clean any leaked extra grease after this operation.

Mounting

Mounting part

- Thrust load may cause damage to side plate, outer ring or roller follower since it is designed so as to support load in radial direction. It is recommended to design and assemble to avoid thrust load.
- Application with roller follower without inner ring requires heat treatment and grinding finish of shaft. Surface hardness of the shaft shall be HRC58 to 64, and surface roughness shall be R_a 0.2 μ m or less for this application.
- Side plate of non-separate type roller follower is pressed-in to fix it. Application in a manner to push the side plate shall be avoided in order to prevent risk of abnormal rotation under external force.
- Crowned outer ring is recommended in the case that contact between the outer ring and contacting member track surface is not smooth and even.
- When mounting NART, NAST-ZZ and NURT type, dimension "a" must be more than it described in dimension table in order to protect the side plate.



Mounting method

To prevent pre-mature failure of roller follower, lubrication hole of inner ring shall be located outside of loading range (on the side to receive load).

